

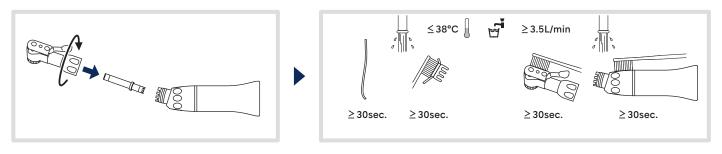
# Reprocessing Instruction in accordance with ISO17664

EX series special type heads

## 1 Preparation



# 2 Cleaning, Disinfection and Drying



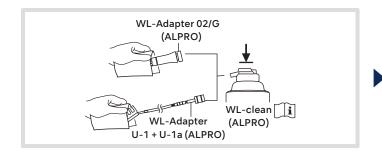
#### Manual

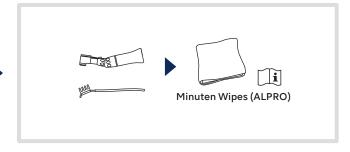


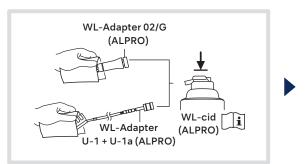
#### **NOTICE**

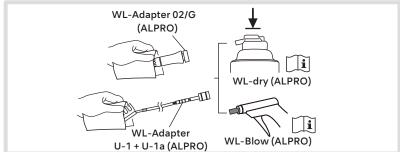
It is recommended to cover the ultrasonic bath during operation.



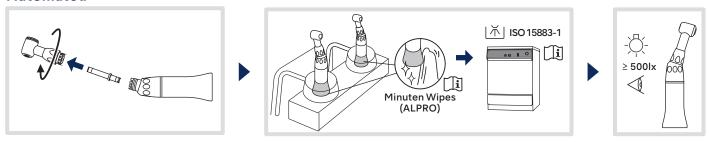








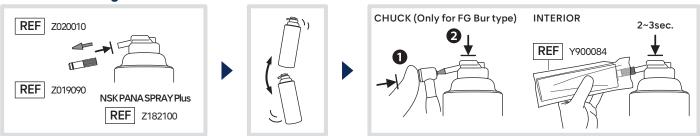
#### **Automated**



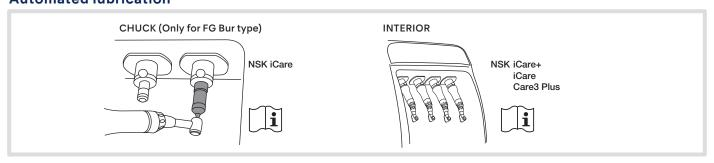
- ⚠ · Automated cleaning should only be performed on products that are Washer-disinfector safe. Refer to the products Operation Manual to check compatibility.
  - · After cleaning remove any remaining moisture using a dry cloth or compressed air ensuring it is dry internally and externally.
  - Cover the product with a cloth when drying with compressed air to prevent water aerosol from being produced. Use a nationally approved disinfectant with proven bactericidal, fungicidal, and virucidal properties.

## Lubrication

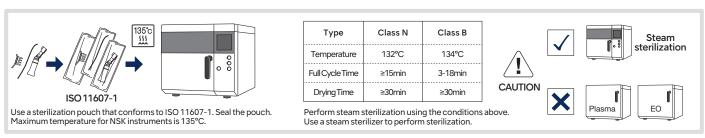
### Manual cleaning and lubrication



## **Automated Jubrication**



# 4 Packaging, Sterilizing and Drying



## **Storage**



NAKANISHI INC. 📶

700 Shimohinata, Kanuma, Tochigi 322-8666, Japan



